CORINDA STATE HIGH SCHOOL



International Student Handbook



Department of Education, trading as, Education Queensland International (EQI) CRICOS Registration Number: 00608A

Table of Contents

1.	Principal welcome	.4
2.	School details	.5
3.	Administration	.6
4.	School values	.7
5.	International Team	.7
6.	Emergency contacts (during school hours)	.8
7.	Emergency contacts (after school hours and on the weekends)	.9
		.9
8.	Critical or life threatening situations - dial Triple Zero (000)	10
9.	School emergency and lock down procedure	10
10.	School map and facilities	11
11.	Orientation	11
12.	What to do when	15
12.1	Late for school or class	15
12.2	. Leaving school during the day	15
12.3	. Feeling sick or unwell	15
12.4	. Wanting to change subjects	16
12.5	. Changing address or contact details	16
12.6	. Wanting to see a Guidance Officer	16
12.7	Lost property	16
12.8	. Toilet access during class time	16
13.	Accommodation and welfare	16
14.	Living with a homestay family	17
15.	Culture shock	18
16.	Contact details	21
17.	EQI Standard Terms and Conditions	21
18.	Visa Conditions	21
19.	English as a Second Language or Dialect (EAL/D)	25
20.	Additional study support programs	25
21.	Academic policy	25
22.	Legal services	25
23.	Emergency and health services	26
24.	Medical matters	26
25.	Medical treatment	27
26.	Fees	27

27.	Transfer policy	28
28.	Complaints	28
29.	Appeals	29
Extern	al appeal	29
30.	Travel and activities	29
30.1.	Routine activities for homestay students	29
30.2.	Non-routine activities for homestay students	29
30.3.	No high-risk activities	30
31.	Refund policy	30
32.	School policy and procedures	31
32.1.	Anti-bullying policy	31
32.2.	Anti-Litter Policy Page 8-11.pdf	31
32.3.	Bring your own device	31
32.4.	School network and internet policy	31
32.5.	Use of mobile phones	31
32.6.	Make up and jewellery policy	31
32.7.	Uniform requirements	32
33.	Banking	33
34.	Transport	34
35.	Driving	35
35. 36.	Driving	
36.	-	35
36.	House Structure	35 35
36. House	House Structure	35 35 35
36. House 37.	House Structure	35 35 35 36
36. House 37. 38.	House Structure	35 35 35 36 36
36. House 37. 38. 39.	House Structure	35 35 35 36 36 36
36. House 37. 38. 39. 40.	House Structure	35 35 35 36 36 36 36 37
36. House 37. 38. 39. 40. 41.	House Structure	35 35 35 36 36 36 36 37 37
36. House 37. 38. 39. 40. 41. 42.	House Structure	35 35 36 36 36 36 37 37 38
36. House 37. 38. 39. 40. 41. 42. 43.	House Structure	35 35 36 36 36 36 37 37 38 38
 36. House 37. 38. 39. 40. 41. 42. 43. 44. 	House Structure	35 35 36 36 36 37 37 38 38 38 38
 36. House 37. 38. 39. 40. 41. 42. 43. 44. 45. 	House Structure	35 35 36 36 36 36 37 37 38 38 38 38 38

1. Principal welcome

Corinda State High School warmly welcomes you as an international student at our school and recognises the important contribution you make to our school culture. It is our goal to ensure you are provided with all the support you require to make your Australian schooling experience worthwhile and rewarding.

Corinda State High School has an excellent reputation as an inclusive, multicultural school with approximately 45 different cultures within our school. Our International Student Program enriches this even more.

Thank you for choosing Corinda State High School. We wish you every success with your studies and hope you have a rewarding and memorable experience at our school.



Helen Jamieson Executive Principal Corinda State High School

2. **School details**

46 Pratten Steet, Corinda QLD 4075

Office hours	Monday – Friday
	8:00 am – 4:00 pm
Telephone:	07 3379 0222
Absence line:	07 3379 0290
Administration Email:	info@corindashs.eq.edu.au
Website:	www.corindashs.eq.edu.au
Facebook http://wwww.facebook.com/corindastatehighs	school
24/7 EQI Support:	1800 QSTUDY (1800 778 839)
COUNSELLING & YOUTH ISSUES	

COUNSELLING & YOUTH ISSUES

Kids Helpline	1800 551 800 (www.kidshelpline.com.au)
	www.klusheipinte.com.au
Lifeline	13 11 14
Headspace Inala	3727 5000
Inala Youth & Family Support Service	3372 4435
Yeronga Kids in Mind	3163 8188
Inala Kids in Mind	3372 5577
HEALTH	
13 HEALTH (24 hour health information and adv	vice)
	13 43 25 84
Queensland Children's Hospital	
	3068 1111
	24 hour Emergency Centre
Corinda Medical Centre	
	3379 1303
	Mon-Fri 7:30am to 5:00pm
	Sat 8:00am to 12noon

EMPLOYMENT

It may be possible for you to work during your time in Australia. Check your visa conditions for employment.

3. Administration

Administration		Name	Telephone/contact
Executive Principal		Helen Jamieson	07 3379 0222
Deputy Principals			
• Year 12		Andrew Noble	
• Year 11		Jacqueline Craigie	
• Year 10		Annette Priest	07 3379 0222
•	Year 9	Andrew Noble	
•	Year 8	Jacqueline Craigie	
•	Year 7	Annette Priest	
Financi	al matters		
	ss Service Manager	Belinda Retief	07 3379 0222
	t attendance		student.absence@corindashs.eq.edu.au
			07 3379 0290
Heads	of Department		
•	Arts	Claire Noble	
•	Digital	Katrina Engler	
-	Technology		
-	English	Jessica McCulloch	
•	-		
•	HPE and Sport Humanities	Kyle Bateson Jack Gilroy	
•		Richard Jack	
•	Industrial	RICIIAIUJACK	07 3379 0222
	Technology and		
	Design		
•	Languages and International	Lisa Thompson	
٠	Mathematics	Mark Helmore	
•	Science	Lauren Tull	
•	Service Industries	Richard Jack	
	and Food	Richard Suck	
	Technologies		
•	Teaching and	Rebecca Gilroy	
	Learning		
•	Senior Schooling	Nat Voznaks	
•	Special Education	Caitlin Brown	
Deans		-	
•	Years 9 & 12	Brad Kelman	
•	Years 8 & 11	Natasha Rist	07 3379 0222
•	Years 7 & 10	Brian Shoesmith	
House Master			
•	Bunar	Jonathon Jenner	
•	Dibbil	Liam Pilkington	
•	Kabul	Caitlin Smith	07 3379 0222
•	Moori	Nafisa Ali	
•	Pirri	Nick Vlaisavljevic	
•	Yarraman	Charlotte Andrews	
-			

Student Wellbeing and Support		
School Based Nurse	Nicola Collins	07 3379 0222
Guidance Officer	Ashleigh Black and Teresa Riley	

4. School values

The school motto is "Hodie Quoque Cras" – *Not only for today, but for tomorrow also* The following values support the motto:

Curiosity, Personal Excellence, Self-Worth & Resilience, Inclusivity and A disciplined learning environment.

5. International Team

The International Team are here to guide you with your studies and support you during your time at Corinda State High School.

Name	Role	Contact
Helen Jamieson	Executive Principal	07 3379 0222
Jen Catanzariti	Deputy Principal	07 3379 0222
Lisa Thompson	International Student Program Head of Department	07 3379 0217
Andrew Breen	International Student Coordinator	07 3379 0216
Shelley Ross	International Executive Assistant	07 3379 0216
Ashleigh Black	Senior Guidance Officer	07 3379 0222
Teresa Riley	Junior Guidance Officer	
Johannes Resier	English as a Second Language or Dialect (EAL/D) Teacher	07 3379 0222

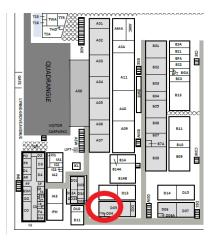
Lisa Thompson

Andrew Breen





The international office is located at D Block (upstairs) near the Main Office.



6. Emergency contacts (during school hours)

An emergency is a situation that may / does affect your health, safety or welfare.

In the event of an emergency during school hours please contact any of the people below immediately.

Name Role		Location
Student Services	Late to school, early departure, student support from a Dean of Students	Main Office (downstairs)
Finance Window First Aid, payments and student sup		Main Office (downstairs)
International Office	International student support	D Block (upstairs)
Administration	Student support	I Block
Teacher on duty	Student support	Classroom/playground

7. Emergency contacts (after school hours and on the weekends)



Your safety is our number one priority. Because of this, we work with our partners to ensure you enjoy a safe and high-quality study experience. All Overseas students studying an international program at an accredited International Student Program (ISP) school can use our student support service called 1800 QSTUDY (1800 778 839).

The 1800QSTUDY service provides support for you, your authorised contacts and Education Queensland International (EQI) homestay hosts, and responds to incidents that involve Overseas students outside school hours.

You can call 1800 QSTUDY before **9.00am** and after **3.00pm** on school days, and **24 hours** a day during weekends, public holidays and school vacations.

For more information read the <u>1800 QSTUDY brochure for international students (PDF,</u> <u>1.1MB).</u>

What is the free call 1800 QSTUDY?

1800 QSTUDY (+61 1800 778 839) is a free support phone service for Overseas students studying in state schools in Queensland. The service provides access to advice and assistance 24 hours a day, seven days a week. This also includes an emergency after-hours service which manages incidents for Overseas students participating in the International Student Program, Exchanges and Study Tours.

When should I use the 1800 QSTUDY service?

During school hours, school staff are your main point of contact but when school is closed and

you would like to report an issue or you need urgent assistance, then phone free call 1800 QSTUDY.

At these times:

- Monday to Friday before 9am and after 3pm.
- Any time on the weekends (Saturday and Sunday).
- Any time during school holidays and public holidays.

8. Critical or life threatening situations - dial Triple Zero (000)

A critical or life threatening situation includes:

- immediate danger
- physical or sexual assault
- serious injury or illness
- student threatened with violence
- there has been a death.

You can download the <u>Emergency+</u> application (app) from the Apple, Google and Microsoft app stores. The <u>Emergency+</u> app helps provide critical location to emergency services.

9. School emergency and lock down procedure SCHOOL EMERGENCY EVACUATION PROCEDURES

If there is an emergency at school, an alarm will signal the type of emergency and students will be told what to do by their class teacher. Students should follow teacher's directions at all times.

Fire Drill and Alarm – Each term the school will conduct a fire drill so that students understand the necessary procedures. An alarm will sound *(whooooooooop, whoooooooop, whoooooooop, whoooooooop)*. Students are to stop work and leave their belongings in the room. They must then move briskly and quietly, under the supervision of their class teacher, to Dunlop Park.

Lockdown – A lockdown procedure is used in response to a potentially dangerous situation (eg. an aggressive intruder etc). Each semester the school will conduct a lockdown procedure. The song 'Yellow Submarine' will be played continuously over the loud speaker. Students are to remain in classrooms or move quickly to the nearest classroom and follow teachers' directions. Doors and windows must be shut and locked and students should remain out of sight until a block supervisor advises that it is safe.

Critical Incident

In the event of an emergency or critical incident at school, immediately alert a staff member. In the event of an emergency or critical incident and no staff member is available call '000' for Fire, Police or Ambulance. After alerting emergency services call the EQI International students hotline on 1800 778 839.

In an EMERGENCY outside of school dial 000 any time day or night for Fire, Police or Ambulance.

The operator will ask you the town (Brisbane) and State (Queensland) you are calling from.

Wait to be connected.

10. School map and facilities



11. Orientation

The Corinda State High School Overseas student Orientation has been designed to:

- support your wellbeing
- help you adjust to study life in Australia
- support your academic success.

Before you arrived in Queensland you would have been provided with a pin code to download your <u>Passport to Queensland</u>.

The Passport to Queensland is a mobile app exclusively developed for you as an Overseas student studying an EQI high school program. This unique app contains lots of fun games, videos, activities and information designed to help you settle into your new life and school in Queensland, so you can focus on enjoying your study experience. It also includes modules showing you how to stay safe at the beach, in the bush and in the city.

You can learn more about the app on at the <u>Frequently Asked Questions</u> page. Alternatively, you can email any questions about the app by emailing <u>yourpassport@qed.qld.gov.au</u>.



Junior Daily timetable (Years 7 – 9)

Daily Timetable Corinda State High School		
	Monday to Friday	
7:30 am	Period 0	
8:40 am	Period 1	
9:50 am	Period 2	
11:00 am	Lunch 1	
11:45 am	Home Group	
11:55 am	Period 3	
1:05 pm	Lunch 2	
1:40 pm	Period 4	
2:50 pm	Period 5	

Senior Daily timetable (Years 10 – 12)

Daily Timetable Corinda State High School		
	Monday to Friday	
7:30 am	Period 0	
8:40 am	Period 1	
9:50 am	Lunch 1	
10:30 am	Period 2	
11:45 am	Home Group	
11:55 am	Lunch 2	
12:30 pm	Period 3	
1:40 pm	Period 4	
2:50 pm	Period 5	

Orientation timetable

Orientation Timetable Day 1

Date	Time	Venue	Orientation topic
Day 1	8.40am- 8:50	Library	Welcome & Introductions:
	8.50		International Student Coordinator
			Homestay Coordinator
Guest	9.15am		Principal's Welcome
Speaker			Guidance Officer
			Expectations and Concerns
			School values
	9.30am		Collect – Students Forms.
			Visa, Passport, Enrolment, Subject Selection, Code of
			Behaviour, Homestay Code of Conduct
			ISP Student Handbook
			Go through handbook /PowerPoint presentation
			Students go in pairs to purchase uniforms
			International Ambassadors join the group
Morning Tea	10.10am		Morning Tea - School Tour with Student Ambassadors
Guest Speaker	10.45am		Guest Speaker – Guidance Officer
Guest			Guest Speaker – School Nurse
Speaker			Guest Speaker – Head of Senior Schooling
	12.00pm		Welcome Booklet continued
Lunch	1.00pm		Packed Lunch with Student Ambassadors
	1.30pm		Students to have photo taken
			Obtain Timetable
			Hand Out Evaluation
			Question Time
	2:50pm	Home Time	

Orientation – During Week 1

Orient	ation topic		
Change of subjects			
•	Assessment		
Visa co	nditions		
•	Attendance		
•	Course progress		
•	Behaviour		
Deferr	al, suspension and cancellation of enrolment		
Compl	aints and appeals		
•	Staying in a Homestay PowerPoint		
•	Communication		
٠	Homestay adjustments		
٠	Local map and transport		
•	Money and banking		
•	Health and safety PowerPoint		
•	Personal safety plan		
•	Medication		
•	Details of doctors and prescription		
•	Emergency services		
•	Banking		
•	EQI travel policy and travel forms		
•	Transfers		
•	SEQI holiday programs		
•	School Excursions		
•	Personal safety		
٠	Local area and activities		
•	Getting around		
٠	Banks		
٠	Legal services		
•	Emergency services		
•	Hospital		
•	Medical services		
•	Shopping		
•	Community facilities		
٠	Events		

Orientation handouts

- International Student Handbook
- Homestay Booklet
- Student Planner
- Email and Phone List
- Emergency contact details
- Orientation evaluation

Assembly

Assembly at Corinda State High School is held once per week during an allocated Home Group.

Overseas Student Meeting

Overseas students meet twice every Term at the beginning and end of Term. These meetings are compulsory. Your International Student Coordinator will also provide updates on issues relevant to your studies, school events and upcoming items of interest.

12. What to do when

12.1. Late for school or class

Report to Student Services (Main Office downstairs) with a note from your homestay parent or legal guardian. You will be issued with a late slip to enter class.

Students without a valid reason for being late will be required to attend a detention with their teacher.

12.2. Leaving school during the day

You must have a note from your homestay parent or legal guardian requesting permission to leave school at a specific time.

Report to the student services before the school day commences and you will receive a leave pass.

At the time of departure, you must report to the Student Services with your Leave Request slip to sign out.

12.3. Feeling sick or unwell

In class, inform your teacher who will give you a note to report to First Aide/Sick Bay in Student Services. You are to report to First Aide where you will sign in at the First Aide Room. In cases of a more serious injury, have someone notify the main office immediately. The main office will make arrangements for you.

12.4. Wanting to change subjects

If you are a Senior student please see the Head of Senior Schooling in the bottom of the RIC, junior students see your International Coordinator.

12.5. Changing address or contact details

You must not do anything that may bring the school or the International Student Program into disrepute. The school, EQI and DHA must know your contact details at all times while you are in Australia. For this reason you must always leave a contact number with your homestay family if you are going out.

You must inform the school, EQI and DHA of any change of address details. You must be contactable on holidays and weekends and not change your address without permission from the International Student Program staff.

12.6. Wanting to see a Guidance Officer

To make an appointment with the Guidance Officer go to the Guidance Office and make an appointment using the QR Code.



Ashleigh Black – Guidance Officer Yr 10-12

12.7. Lost property

Check with the administration staff in the main office or Student Services at lunch time as this is where lost property is sent.

12.8. Toilet access during class time

You must ask your teacher for permission. If permission is granted your teacher will log on DayMap and then you are to report to Student Services.

13. Accommodation and welfare *Care arrangements*

While studying you must live with:

- a parent, legal custodian or Department of Home Affairs (DHA) approved guardian; or
- an approved homestay provider, if you are enrolled in high school, even if you turn 18 before completing your course.

You must not change these arrangements unless we give you written approval.

You must report any serious or urgent threat to your welfare to us immediately.

If you live with a Department of Homes Affairs (DHA) approved guardian to provide for your accommodation and welfare, we will communicate with that guardian on all matters to do with your enrolment and schooling (including welfare matters) as if the guardian is your parent. You can read more about EQI's Welfare and accommodation in the following documents:

- <u>Standard terms and conditions</u>
- Accommodation and welfare
- EQI Policy and Procedures

14. Living with a homestay family

Your homestay family plays an important part in your time in Australia. They have been carefully selected and will be eager to welcome you into their home. It may take some time for both yourself and your homestay family to settle in, so please take the time to develop this relationship as it will play a very important part in your happiness and success.

It is important to establish clear expectations from the beginning. If you are unsure about how things are done or what to do, make sure you ask. Your homestay family is there to give you the opportunity to learn about Australian culture and assist you in any way that they can.

Following are some suggestions on what to ask your homestay family.

- What would you like me to call you?
- What do you expect me to do daily?
- Where do I put my clothes that need washing?
- Can I use the washing machine or iron at any time?
- Can I help myself to food and drink at any time?
- Can I move my bedroom furniture around if I wish?
- Is there a special getting up time on weekends?
- Is there a bedtime?
- Can I invite friends around?
- What are the rules for using the telephone?
- What are the rules for using the internet?
- What time am I expected home on the weekends?
- Can I use household appliances when I wish?
- When and how loud can I play music?
- What are the general procedures in the household

The way of life in Australia may be different from how you live in your country.

Expectations and the degree of independence may differ and your homestay family will try to understand these differences. You also need to try and understand the differences so that you all have a good homestay experience. If you feel you are being asked to do too much or that rules are unreasonable in your homestay, talk to the Homestay Coordinator who will discuss your concerns with the family.

When living in a homestay you must:

- respect members of the family, their property and the home environment;
- participate actively as a member of the household;
- take responsibility for your own behaviour;
- comply with the household rules;
- comply with the homestay provider's decisions about your actions and welfare, including outings and curfews;
- have a mobile telephone and carry it on your person when traveling; and
- keep the homestay provider informed of your whereabouts, and remain contactable by them, at all times.

If you fail to meet these standards, we may consider your conduct to be unsatisfactory behaviour and may cancel or suspend your enrolment, or we may withdraw approval of your welfare arrangements. This may affect your student visa.

If you want to live with a different homestay provider, you should talk to the Homestay Coordinator and the school Guidance Officer. We will not approve new homestay arrangements within the first four weeks of your stay unless there are exceptional circumstances.

If we are required to move you to a different homestay, we will generally give you at least two weeks written notice. In exceptional circumstances (for example, if we are concerned about your safety), we may move you immediately.

If your homestay provider is temporarily unable to provide homestay for you, we will arrange for you to be temporarily placed with another homestay provider.

Curfews

You are required to comply with curfew times set by EQI while living in your homestay.

15. Culture shock

Culture shock refers to the emotional and psychological reactions to an unfamiliar culture and environment.

For Overseas students, culture shock is often uncomfortable and disorienting. Although culture shock can be positive in some ways, it's important for students to understand what culture shock is, what causes it, and how to manage its effects.

Some of the signs of culture shock include:

- feeling isolated
- increasing frustration with your host country, the school and host family
- irregular sleep patterns
- spending a lot of time alone in your room
- you are easily upset and can't concentrate at school.

Culture shock can be described as consisting of at least one of four distinct phases: honeymoon, negotiation, adjustment and adaptation.

1. Honeymoon phase

The first stage of culture shock is usually positive. During the honeymoon phase the differences between the old and new culture are seen in a romantic light. For example, in moving to Australia to study, you might love the new food, the pace of life, and the locals' habits. During the first few weeks most, students are fascinated by the new culture.

2. Frustration/ Distress phase

After some time (usually around three months, depending on the individual), differences between the old and new culture become apparent and you may feel uneasy. Excitement may eventually give way to unpleasant feelings of frustration as a person continues to experience unfavorable events that may feel strange. Language barriers, traffic safety and food differences may heighten the sense of disconnection from the surroundings.

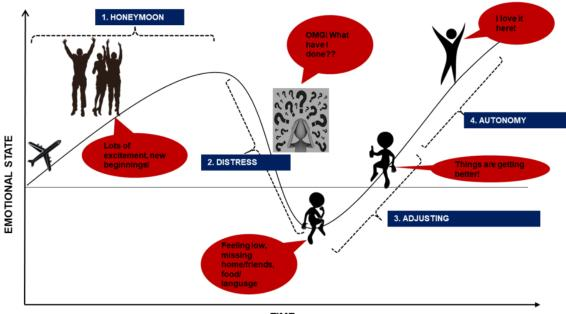
During this phase students adjusting to a new culture may feel lonely and homesick because they are not yet used to the new environment and new people they are meeting.

3. Adjusting phase

After some time (usually 6 to 12 months), a person grows accustomed to the new culture and develops routines. During this phase a person knows what to expect in most situations and the host country no longer feels very new. During this phase people develop problem-solving skills for dealing with the culture and begins to accept the culture's ways with a positive attitude. The culture begins to make sense, and negative reactions and responses to the culture are reduced.

4. Acceptance/ Autonomy phase

Individuals in the acceptance phase are able to participate fully and comfortably in the host culture. Mastery does not mean total conversion; people often keep many traits from their earlier culture, such as accents and languages.



TIME

If you think you are feeling culture shock, here are some things that you can do:

- Be patient with yourself as culture shock is a normal reaction to a changed environment.
- Talk about how you are feeling with your host family, friends or a member of the international team.
- Keep in contact with your loved ones back home.
- Socialise and make new friends.

It is important to remember the following:

- Culture shock is a perfectly normal part of the study abroad experience.
- It is important to remember that it will pass.
- Use the experience as an important learning opportunity, helping you to become versatile and adaptable to change. It will equip you with valuable life skills that are some of the greatest benefits of studying abroad.
- Step outside of your comfort zone, make new friends, and take full advantage of the once-in-a-lifetime experiences while you can.
- Once your study abroad experience is over, your family and friends will be ready and waiting to hear all about your adventures.

The international team are here to support you so that you meet your academic goals and have a wonderful study and homestay experience while at Corinda State High School.

16. Contact details

You must let your school know your residential address in Australia within seven days of arriving in Australia. You must also tell the school of any changes of residential address within seven days. Failure to do this may affect your student visa.

We also need your current telephone number and email contact details, as well as the contact details of your parent/s/legal custodians and emergency contact person/s. Any changes need to be given to us within seven days.

17. EQI Standard Terms and Conditions

Before you arrived in Australia you were provided with a copy of the <u>EQI Standard</u> <u>Terms and Conditions</u>. The Standard Terms and Condition outline EQI policies that relate your responsibilities and rights and EQI's responsibilities and actions required to be taken during your course of study in Queensland.

If you have not read the Standard Terms and Conditions please do so. The Standard Terms and Conditions are available in the following languages:

- <u>Simplified Chinese</u>
- <u>German</u>
- <u>Italian</u>
- Japanese
- <u>Vietnamese</u>

18. Visa Conditions

Attendance

Corinda State High School's <u>attendance policy</u> aims to ensure students are actively engaged in school and attend every day to ensure optimal individual outcomes and student engagement. We have high expectations of student attendance. Once you have enrolled at Corinda State High School it is your responsibility to ensure that you are at school every day and that you arrive on time, ready to start class at 8.40am.

You are expected to maintain 100% attendance unless you are sick. You should always tell the school if you cannot attend for all or part of the day.

In the event that you are going to be absent from school ask your legal guardian or homestay parent to notify the school on the day of the absence via the absentee line 07 3379 0290 or email student.absence@corindashs.eq.edu.au stating your name and class, the name of the person reporting the absence, the reason for the absence and the expected return date.

The school will record your attendance or absence every day. All absences are recorded on your school report. Electronic rolls will be marked every period. An SMS message will be sent to your homestay parents/carers of an unexplained full day absence. It is a condition of your Sub-class 500 (schools) visa that you maintain satisfactory attendance during your period of study. Commonwealth law requires EQI to be proactive in notifying and counselling Overseas students who are at risk of failing to meet attendance requirements. EQI is required by law to report Overseas students who have breached attendance requirements.

Important information about attendance

- Start and finish times
 School starts at 8:40am
 School starts at 2:50a
- Late arrival process
- School absence telephone number
- Serious, injury or incident process

School starts at 8:40am School finishes at 2:50pm Sign in at Student Services 07 3379 0290 000

At risk of failing to meet attendance requirements

In the <u>EQI Standard Terms and Conditions</u> you are considered to be at risk of failing to meet attendance requirements if:

- you are absent for five consecutive days or more;
- your attendance falls to 90% of your course contact hours in any <u>school term</u>; or
- if the school has concerns about your attendance record.

Your International Student Coordinator will require you to meet with them about your attendance record and provide evidence explaining your absences (such as medical certificates) if they are concerned.

If your attendance falls to 85% of your course contact hours in any term, we will give you and your parents/legal custodians and your Department of Home Affairs approved guardian (DHA approved guardian) a written warning.

Unsatisfactory attendance

If you do not attend at least 80% of your course contact hours, EQI will notify you in writing of their intention to report you to authorities for not achieving satisfactory attendance. EQI may exercise discretion not to report you if:

- you provide evidence of compassionate or compelling circumstances explaining your absences;
- EQI are satisfied that, in all the circumstances, it is reasonable not to report you; and
- your attendance record is at least 70% (if your attendance falls below 70%, EQI is required to report you).

If you receive a notice of EQI's intention to report you to the authorities, you have the right to appeal as set out under the Appeals Policy section of the <u>EQI Standard Terms and</u> <u>Conditions</u>.

You can read in more detail about your attendance requirements at:

- EQI Standard Terms and Conditions
- EQI Attendance Subclass 500 (schools) visa procedure
- Managing student absences and enforcing attendance at state schools
- <u>Corinda State High School Attendance Policy</u>

Course progress

You must maintain satisfactory course progress for each study period as required by us and outlined in the <u>Entry and course requirement standards</u>. Maintaining satisfactory course progress is a condition of your student visa. If your course progress is not satisfactory, EQI report it to authorities and your student visa may be cancelled.

At Corinda State High School we provide written reports to you and your parents or legal custodians every semester as per the <u>P-12 curriculum assessment and reporting</u> <u>framework</u> available on the Queensland Department of Education website.

You must complete your course within the time set out in the Confirmation of Enrolment that EQI sent you.

EQI may extend the time to complete your course only if:

- there are compassionate or compelling circumstances;
- your course load is reduced because you are having difficulty making satisfactory course progress; or
- a deferral or suspension of study is approved (see the <u>Deferral, Suspension</u> and <u>Cancellation Policy</u> section of the <u>EQI Standard Terms and Conditions</u>.

Where there is an adjustment to course length you must contact the Department of Home Affairs to seek advice about any potential impacts on your visa, including the need to obtain a new visa.

Unsatisfactory course progress

Corinda State High School will monitor your workload and your results to ensure you complete the course on time. We will also assist you if you are having difficulties. If you are at risk of not meeting course progress requirements, we will implement suitable intervention strategies with enough time for you to achieve satisfactory course progress.

Formal intervention

If you are not making satisfactory course progress, the principal will give you and your parents or legal custodians a written warning. You will be required to meet with the principal to develop a plan to improve your performance.

If your next study period report indicates continuing unsatisfactory course progress, EQI will notify you in writing of our intention to report you to authorities for breaching the requirement of your visa to achieve satisfactory course progress.

EQI may notify you earlier if, in their opinion, you will not be capable of meeting the course requirements. If you receive a notice of EQI's intention to report you to authorities, you have the right to appeal set out under the **Appeals Policy** section of <u>EQI Standard Terms and Conditions</u>

You can read in more detail about your attendance requirements at:

- EQI Standard Terms and Conditions
- <u>Course progress Subclass 500 (schools visa procedure)</u>
- <u>Corinda State High School Academic policy</u>

Behaviour

Corinda State High School is committed to providing a safe, respectful and disciplined learning environment for students and staff, where students have opportunities to engage in quality learning experiences and acquire support of their lifelong wellbeing.

The <u>Corinda State High School Responsible Behaviour Plan</u> is available on the school website The Responsible Behaviour Plan for Students is designed to facilitate high standards of behaviour so that the learning and teaching in our school can be effective and students can participate positively within our school community.

EQI Standard Terms and Conditions state that at school you must:

- participate actively at school;
- take responsibility for your own behaviour and learning;
- respect other members of the school community and the school environment and property;
- cooperate with staff and others in authority; and
- comply with your <u>Corinda State High School's rules student code of conduct</u> and school policy and procedures

At all times you must

- comply with Australian laws and with the conditions of your student visa;
- not drink alcohol, smoke, misuse prescription medication or use illegal drugs;
- not do anything that endangers your safety or the safety of other people; and
- not do anything that may bring your school or the International Student Program into disrepute.

If your behaviour is unsatisfactory, EQI may cancel or suspend your enrolment. This may affect your student visa.

19. English as a Second Language or Dialect (EAL/D)

Corinda State High School supports International students by providing EAL/D support. Students can access support in timetabled tutorials during and after school.

20. Additional study support programs

Our school has the following study programs to support you in your studies:

Activity	Time and Location	
Academic Tutoring	Mondays, Tuesdays, Wednesdays and	
	Thursdays in the RIC 2:50pm – 4:00pm	

21. Academic policy

You will be expected to maintain satisfactory progress in all subjects as part of your visa conditions.

A failing grade (D or less) in more than one subject will result in a meeting with the International Coordinator. A continuation of unsatisfactory progress may result in you receiving a Course Progress Warning Letter sent to EQI and/or DHA.

22. Legal services

There are a variety of legal services in the community around our school. If you need to access legal services please see the International Student Coordinator.

<u>Legal Aid Queensland</u> can help with free advice about most personal legal problems including civil law problems such as consumer issues. You can contact Legal Aid Queensland at <u>www.legalaid.qld.gov.au</u> or call 1300 651 188 Monday to Friday 8:30am to 5:00pm.

For legal advice you can also contact a private solicitor or a <u>Community Legal Centre</u>.

If you are unsure about your immigration rights and responsibilities, you can contact the <u>Refugee and Immigration Legal Service</u> (RAILS) for advice and assistance relating to immigration matters.

If you have a medical emergency or need assistance with a medical matter you can call **1800 QSTUDY** (1800 778 839). You can also call your Overseas Student Health Cover (OSHC) provider.

Overseas student Health Cover (OSHC)

OSHC is insurance to assist Overseas students meet the costs of (Public) medical and hospital care that they may need while in Australia. OSHC will also pay limited benefits for pharmaceuticals and ambulance services.

Details and costs of policies, including what an OSHC policy will and won't cover, and any waiting periods that may apply to certain treatment types, can be obtained by contacting each insurer directly.

OSHC is considered adequate health insurance, however, if you find your OSHC policy does not cover you for everything you want, you can take out additional private health/travel insurance.

Your OSHC provider can help you with a range of medical advice. You **should** check with your OSHC provider website as the services and support provided can vary from provider to provider.

Common advice and support OSHC providers may provide include:

- medical assistance
- referral to a doctor for medical treatment
- getting access to an interpreting service
- counselling services
- referral to a legal service
- family and friends messaging services in the event of an emergency
- personal safety

OSHC providers in Australia include:

Australian Health Management (AHM)	www.ahmoshc.com.au
Allianz	www.allianzassistancehealth.com.au
BUPA Australia	www.bupa.com.au/health-
	insurance/oshc
Medibank Private	www.medibank.com.au/overseas-
	health-insurance/oshc
NIB Health Funds Limited	www.nib.com.au/overseas-students

23. Medical matters

Health information

To help us support you, we need you to tell us everything we might need to know about your physical and mental health, including your medical history, conditions and allergies, and all medications you use so we can organise anything you might need and (if you are living with a homestay provider) approve and monitor your support and general welfare arrangements as required by your student visa. This applies before you arrive in Australia and during your stay.

Visiting a doctor

If you need to visit a doctor ask your legal guardian or your homestay family to help you make the arrangements.

Medication

If you need to take medication while at school, the medication needs to have a pharmacy label and be handed in to administration. Your homestay family will need to complete a consent to administer medical form. You will need to come to the office at the time the medication is required.

24. Medical treatment

If you need medical or other health care (other than routine care for minor illness or injury), we will use our best endeavours to contact your parents, legal custodians and homestay provider as soon as reasonably possible.

We may, as we think appropriate and in your best interests:

- provide or administer over-the-counter or prescribed medications; and
- administer first aid.

If we think you need treatment from a health care professional, we may authorise any medical and other professional treatment that we believe to be in your best interests. This includes hospital transfers, emergency procedures, and administering drugs and medications. To do this, we may sign consents to medical and other health procedures on your behalf.

You must reimburse us for all costs associated with medical or other treatment that we authorise for you.

For further information please the EQI Standard Terms and Conditions

25. Fees

Tuition

Tuition fees for EQI (CRICOS Provider Code: 00608A) cover:

- all curriculum schooling and teaching costs
- curriculum-related excursions

Non-tuition fees

Some non-tuition fees may also apply for items such as school uniforms, all stationary and non-curriculum activities. Please check with your International Student Coordinator.

Overseas student Health Cover (OHSHC)

OSHC fees± are determined by the OSHC provider and are subject to change. For further information on OSHC, please refer to your OSHC provider.

More information regarding fees can be found at the following link:

• Fees

26. Transfer policy

You may apply to transfer between Queensland Government schools, a nongovernment school or another institution registered under Australian law to provide education to overseas students.

Additional tuition, homestay or other non-tuition fees may apply for the new school, depending on the school and course chosen.

Before applying for a transfer, you should talk to your International Student Coordinator and school guidance officer and consider any relevant enrolment deadlines at other schools or institutions.

For more detailed information please see the following documents.

- Entry and course requirements
- <u>Standard Terms and conditions</u>

27. Complaints

Before you lodge a customer complaint with the department, you are encouraged to contact your school to try to resolve your issue. If you have an issue with your course, your living arrangements or your welfare, you should discuss this with your International Student Coordinator.

If you have an issue relating to your International Student Coordinator or a decision they have made, you should discuss this with your school Principal. You can bring a support person to help you at any meeting.

Customer complaints are managed in accordance with the Department of Education's Customer <u>Complaints Management Framework</u>, <u>EQI Complaints and appeals –</u> <u>subclass 500 (schools) visa procedure</u> and the <u>Standard Terms and Conditions</u> you were provided with prior to commencing your course.

You can make a formal complaint if you are dissatisfied about the service or action of a school, the department, its staff, or education agents with which EQI has arrangements to deliver your course-related service. EQI does not charge a fee for accessing the complaints process.

You can ask for help writing your complaint (for example, from your parents, your homestay provider or a lawyer) and can bring a support person to help you at any meetings we have to discuss your complaint.

More detailed information can be found in the links provided above.

28. Appeals

You can appeal a decision EQI makes (Internal Appeal):

- to report you to authorities (see the <u>Attendance Policy</u> and <u>Course Progress</u> <u>Policy</u>)
- not to defer or suspend your enrolment, as requested by you (see the <u>Deferral, Suspension and Cancellation Policy</u>);
- to suspend or cancel your enrolment, as initiated by us (see the <u>Deferral</u>, <u>Suspension and Cancellation Policy</u>);
- to refuse your request for a transfer (see the Transfer Policy); or
- as a result of your complaint to us (see the <u>Complaints Policy</u>).

EQI does not charge a fee for using the appeals process.

External appeal

If you are not satisfied with the decision, you can lodge a complaint (**External Appeal**) with the Queensland Ombudsman by email to <u>ombudsman@ombudsman.qld.gov.au</u> or by post to Queensland Ombudsman, GPO Box 3314, and Brisbane Qld 4001 within 10 working days of receiving our decision.

EQI will comply with any decision the Ombudsman makes.

29. Travel and activities

29.1. Routine activities for homestay students

While living in homestay you must discuss routine activities with your homestay provider and comply with homestay provider decisions. Routine activities includes travel to and from school or off-site school activities, everyday travel with the homestay provider, and normal domestic activities such as shopping, entertainment, sports, visiting friends and health care consultations. It does not include overnight stays away from your homestay address.

29.2. Non-routine activities for homestay students

You must obtain our permission for all non-routine activities. This includes overnight travel away from your homestay provider's residence (with or without your homestay provider), activities where the Department of Education, trading as Education Queensland sports, leisure and recreation provider requests parental consent or activities that require supervision other than your homestay provider.

To request permission to participate in non-routine activities, please complete the Travel and activities request form (link below) and submit it to your International Student and/or Homestay Coordinator.

In assessing your request, will consideration will be given to all relevant circumstances including the nature of the activity, the arrangements for supervision, your welfare and your age and maturity. We may also consider the views of your parents, legal custodians and homestay provider but we will not necessarily grant permission even if they consent.

Related documents

- Non routine travel and activities for homestay students
- EQI sports leisure and recreation provider procedure
- Travel and activities request form

29.3. No high-risk activities

You must not undertake high-risk activities, even if you have the permission of your parents, legal custodians or homestay provider, unless the activities are approved by EQI.

"High-risk activities" means any activity which inherently poses an increased risk of harm, illness or injury. Examples of high-risk activities are extreme sports, water activities and recreational activities with dangerous elements.

30. Refund policy

Your rights

If you do not complete your course, you may apply for a refund of some fees already paid by you (in certain circumstances). Some tuition and non-tuition fees charged by EQI are not refundable.

EQI will also pay any other refunds required by Australian law. If you demonstrate compassionate or compelling circumstances, EQI may agree to refund other unspent fees at their discretion.

Refund requests for OSHC fees must be made to your Overseas student Health Insurance (OSHC) provider.

The right to make complaints and seek appeals of decisions and action under various processes, does not affect the rights of the student to take action under the *Australian Consumer Law* if the *Australian Consumer Law* applies.

More detail regarding refunds can be accessed at:

- <u>Standard Terms and Conditions</u>
- <u>Refund request form</u>

31. School policy and procedures

- 31.1. Anti-bullying policy
- 31.2. Anti-Litter Policy Page 8-11.pdf
- 31.3. Bring your own device
- 31.4. School network and internet policy
- 31.5. <u>Use of mobile phones</u>
- 31.6. Make up and jewellery policy

31.7. Uniform requirements

Our school dress code is a reflection of the high standards we embrace at Corinda State High School. Students are expected to make a personal commitment to present themselves well, wear the complete school uniform at all times and to be clean and well groomed.

Please refer to the extensive <u>Uniform Policy</u> guidelines outlined in your orientation documents and very clearly on our school webpage <u>www.corindashs.eq.edu.au</u>

Uniform Price List					
		Size	Qty	Price	Total
	Girls Day Uniform Ite		way	11100	Total
Junior Blouse	Sizes : W4 – W30		1	\$35.00	1
Senior Blouse	Sizes : 8 – 30			\$34.00	
Senior Girl Tie	One size			\$12.00	
Day Skirt	Sizes : W2 – W24			\$56.00	
Girls Trousers	Sizes : W6 – W16			\$48.00	
Girls Shorts	Sizes : Y10 - Y14, W6 - W16			\$40.00	
Black Socks	Sizes : 3-7, 7-10, 11-14, 14-16			\$10.00	
White Day Sport Socks	Sizes : 13-3, 3-7, 7-10, 11-14			\$9.00	
Dress Hat				\$55.00	
	Boys Day Uniform Ite	ms			
Junior Shirt	Sizes : 10 – 34			\$35.00	
Senior Shirt	Sizes : 12 – 34			\$34.00	
Long Grey Trousers	Boy size : 8 – 18			\$48.00	
-	Men sizes : M6 – M14			\$40.UU	
Grey Shorts	Boy sizes : 8 – 18			\$40.00	
-	Men sizes : M6 – M14			\$40.00	
Grey Socks	Sizes : 3-7, 7-10, 11-14, 14-16			\$10.00	
Black Socks	Sizes : 3-7, 7-10, 11-14, 14-16			\$10.00	
Belt - Black	Sizes : 67cm – 125cm			\$15.00	
Senior Boys Tie	One size			\$23.00	
Formal Hat				\$85.00	
	Sport Uniform Boys and	Girls			
Junior Sports Polo Shirt	Youth : 10 - 14			\$34.00	
	Adult : XS – 4XL				
Senior Sports Polo Shirt	Adult : XS – 4XL			\$34.00	
Sport Shorts	Youth : 8 - 14			\$28.00	
	Adult : XS – 4XL				
Sport White Socks	Sizes : 13-3, 3-7, 7-10, 11-14			\$ 9.00	
Sports Pants	Sizes : 10 – 3XL			\$70.00	
Sports Jacket	Sizes : 10 – 2XL			\$70.00	
	Miscellaneous Item	S			
School Bucket Hat	Sizes : 54cm, 57cm, 59cm			\$15.00	
School Cap	One size			\$15.00	
House Badge				\$2.50	
Scarf with School Logo	(only to be worn in terms 2&3)			\$15.00	
Poly Cotton Jumper with	Sizes : 10 - 26			\$72.00	
school crest				4.2.00	
V-neck Sweatshirt with school	Sizes : 12 - 3XL			\$38.00	
logo					
School Backpack (compulsory				\$70.00	
item)				¢400.00	+
School Trolley Bag (wheels)				\$100.00 \$30.00	+
School Sports Bag					
Blazers				\$115.00	

Prices are subject to change

Locations:

The School Locker Oxley Superstore The Zone Oxley 2118 Ipswich Road Oxley QLD 4075

Corinda State High School Uniform Shop Lower C Block, next to the Tuckshop 46 Pratten Street Corinda QLD 4075

Payment Options: EFTPOS is preferred

Online Ordering: The School Locker website www.theschoollocker.com.au

Opening Hours: The School Locker Oxley Monday - Friday 8.30 am - 5.00 pm (please check <u>website</u> for weekend hours)

Corinda State High School Uniform Shop 7.30 am - 9.30 am Tuesday and Thursday only

Contact:

The School Locker Oxley Phone: (07) 3725 2500 Email: oxley@theschoollocker.com.au

Corinda State High School Uniform Shop Email: uniforms@corindashs.eq.edu.au

Students are expected to wear the full formal uniform on all days with leather shoes. If students are timetabled practical Health and Physical Education in Lesson 0 or 1 then they may wear their full sports uniform including sports shoes to school and bring their formal uniform to change into at the end of that first lesson. This same rule applies for students in Football and Dance Excellence classes. The full sports uniform may also be worn on Gala days and Sports Carnival days.

32. Banking

To open and operate bank account the following information is offered as a guideline as practice may vary from bank to bank.

If you are experiencing difficulties please see the International Student Coordinator

- To open an Australian bank account you will need to present your passport and possibly additional information.
- The majority of banks and building societies have internet banking, telephone banking, Automatic Teller Machines (ATM's) and branch access.

Some banks are now offering an app that you download to your smartphone to do your banking.

- Once your account is opened you will receive in the mail a card and a pin code Personal Identification Number code (PIN Code). You should **NEVER** disclose your PIN code to anyone.
- For your parents to transfer funds into your account you will need to provide them with the local branch identification number, your account number, bank contact details and swift code. Check with your bank as to their process and requirements).
- Credit cards such as Visa, MasterCard and American Express are widely accepted across Australia.
- Check with your bank as to opening hours during the week and on weekends.
- Do not carry large sums of money at school or when out in public.

33. Transport

If you would like to travel on public transport you will require a GoCard. You are able to look up transport options including the bus and the train using the journey planner on Translink's website.

Corinda State High School						
	Corinda State High School School Bus Destinations PM					
		Brisbane City Council (Bus Stop 63)				
Assembly Area	Bus Number	Route Destination				
Stop 1	795 2:58pm	Corinda SHS, Pratten St, Corinda Primary, Cliveden Ave, Lynne Grove, Oxley Rd, Corinda Station				
(Between B & C Blocks -	791 3.05pm	Pratten St, Cliveden Ave, Corinda Primary School, Oxley Rd, Blunder Rd, Freeman Rd, Rosemary St, Serviceton Ave, Inala Ave, Corsair Ave, Inala Plaza Interchange, Corsair Ave, Wirraway Pde, Partridge St Woodland Ave and College Ave to St John's Anglican College approaching Forest Lake Blvd.				
Near room D13)	104 3pm	Corinda SHS, Corinda, Sherwood, Graceville, Tennyson, Yeerongpilly, Yeronga, Annerley and Buranda, PA Hospital				
	106 3:17pm	Mount Ommaney Shopping Centre via Oxley, Seventeen Mile Rocks, Sinnamon Park (BBC bus stop – school side) Indooroopilly via Sherwood, Graceville and Chelmer (BBC bus stop - opposite side to school				
	758 3:05pm Oxley Rd, Blunder Rd, Freeman Rd, Balsa St, Azalea St, Poinciana St, Hydrar St, Brolga St, Clipper St, Andromeda St, Polaris St, Monoceros St, Archerfield Centaurus St, Bootes St, Virgo St, Delphinus St, Eridanus St					
Stop 2 (D Block Stairs)	762	Oxley Rd, Blunder Rd, Freeman Rd, Archerfield Rd, Pine Rd, Garden Rd, Forest Lake Bvd, Lochwood Ave, Woogaroo St				
	770	Cliveden Ave, Oxley Rd, Blunder Rd, Freeman Rd, Archerfield Rd, Government Rd, Forest Lake Bvd, Joseph Banks, College Ave				
	766	Cliveden Ave, Oxley Rd, Cook St, Oxley Station, Englefield Rd, Douglas St, Rudd St, Glenala Rd, Akama Rd, Durella St, Serviceton Ave, Inala Station, Shelduck St, Sittella St, Skylark St, Grebe St, Lorikeet St, Blunder Rd				
Stop 4 (G Block	768	Cliveden Ave, Oxley Rd, Blunder Rd, Freeman Rd, Balsa St, Azalea St, Poinciana St, Lilac St, Poinsettia St, Partridge St, Shelduck St, Skylark St, Stillella St, Grebe St, Lorikeet St, Wallaroo Way, Redhead St, Blunder Rd				
Ramp)	769	Cliveden Av, Oxley Rd, Blunder Rd, Freeman Rd, Glenala Rd, Akama Rd, Durella St, Lilac St, Poinsettia St, Brolga St, Clipper St, Andromeda St, Polaris St, Monoceros St, Archerfield Rd, Centaurus St, Bootes St, Virgo St, Delphinus St, Eridanus St				
	701	Cliveden Ave, Ardoyne Rd, Seventeen Mile Rocks Rd, Ashridge Rd, Cardiff Rd, Railway Pde, Darra shops, Darra Station, Winslow St, Manburgh Tce, Dandenong Rd, Horizon Dr, Sumners Rd, Riverhills Rd				
Stop 8 (Sports Centre)	782	Cliveden Ave, Ardoyne Rd, Seventeen Miles Rocks Rd, Sinnamon Rd, Burrendah Rd, Wongaburra St, Curragundi, Yallambee Rd, Arrabri Ave, Dandenong Rd, Horizon Dr, Sumners Rd, Spine St				
	790	Inala station				
		Assembly Areas				
	Line y	(Stop 8 Bus Stop 4 Bus Stop 2 Bus Stop 1 pr: Sports Line up: G Block Line up: Under D Line up: Between entre Ramp Block B&C Blocks – Near noom D13				

For all other bus routes please use the **Brisbane City Council Journey Planner**.

34. Driving

You must refer to the <u>Standard terms and conditions</u> and contact your International Student and/Homestay Coordinator for further advice and approvals when considering:

- driving a vehicle
- becoming a passenger in a vehicle driven by a driver with a learner (L plate) driver's license or provisional (P plate) driver's license.

35. House Structure and Purpose

Each student belongs to one of six Houses: Bunar, Dibbil, Kabul, Moori, Pirri or Yarraman, each led by a Head of House. The house structure forms the foundation upon which our students' wellbeing and sense of community is built. The system allows students to meet and socialise with their peers and with younger and older students.

All houses follow the same structure. Each house is divided into 13 home groups, within which each year group is represented (Years 7 - 12). The students also meet with their Home Group Teacher every day who takes an active role in supervising the social and personal wellbeing of the students in their care.

House	Meaning	Colour
Bunar	Bloodwood Tree	Red
Moori	White Kangaroo	White
Dibbil	Eaglehawk	Blue
Pirri	Mangrove	Maroon
Kabul	Carpet Python	Orange
Yarraman	Horse	Black

"Six Houses, One Family"

House Groups

36. School Leadership Opportunities

Visit the <u>Student leadership policy</u> which outlines our leadership opportunities for all students.

37. Australian families

In Australia there is no typical family and families differ widely from each other in many ways. This is in part due to Australia being a *multicultural* society i.e. many cultures from all over the world choose to settle in Australia.

Australian families *usually* have a mother and a father, children and pets. It is also common to find *single parent* families with either the mother or father responsible for keeping the home and caring for children.

It is expected in most Australian homes that people living in the home help with household tasks. These task may include helping with food preparation and cleaning up, keeping their own bedroom clean, washing and ironing their own clothes.

38. Australian teenagers

Australian parents expect to be told where their teenagers are going, who they are going with, what they will be doing and the time they will be done. Homestay parents expect the same courtesy from their Overseas student. It is extremely important that international students let their homestay parents know these things also. This will avoid a lot of worry.

It is also polite to tell homestay parents in advance if you will not be home for dinner. Most parents set a time by which their children must return home, and also usually set a time for going to sleep. Some Overseas students find this difficult because they usually stay up very late. Australians generally get up early in the mornings. Australian teenagers participate in a wide range parties, using the computer, visiting friends and shopping.

39. Mealtimes

Breakfast

You will be expected to make your own breakfast with food provided by the homestay family. In Australia, the typical breakfast can include;

- **Cereal** (a carbohydrate consisting of grains such as wheat, oats or corn) served with milk
- **Toast** (sliced bread that is heated in an electrical appliance called a toaster) with toppings such as peanut butter spread, Vegemite or cheese
- Eggs that are cooked and served with toast

Ask your homestay family what food is available for breakfast and ask them to show you how to prepare it. Let your homestay know if there are certain foods that you like or dislike so that they know what to buy when shopping. Please wake up early enough to allow yourself time to prepare a nutritious breakfast before leaving for school, and remember to clean up afterwards.

Lunch

It is most likely that you will also be required to *make and pack* your own school lunch using food provided by the homestay. In Australia, it is common for lunches to consist of sandwiches (two slices of bread with fillings such as spreads, cooked meats or salads), something sweet like biscuits or cake, a piece of fruit and a cold drink. Sometimes families give students leftover food from dinner and it can be heated up using the microwave at school. Talk to your homestay family about the choice of foods available for lunches, and if you have any problems please see the Homestay Coordinator.

Dinner

Dinner time varies depending on the age of the children living in the home and the hours the parent/s work until, but generally dinner is served anywhere between 5.30pm and 7.30pm. Food that is served for dinner varies greatly, however dinner usually consists of a kind of meat (such as chicken, fish, beef, lamb or pork), a variety of vegetables (potato, beans, peas, broccoli, carrots) and a serve of a carbohydrate (rice, pasta, potato, couscous or bread).

Food is usually served on an individual plate, rather than shared dishes in the centre of the table. People eat off their own plate. Generally, all members of the family sit to eat the meal together and talk about the day's events. It is important to participate in *table conversation* as this is an excellent chance for you to improve your conversational English and get to know your homestay family better.

Expected table manners

Do:

- Wait until everyone is seated before eating
- Eat with your mouth closed
- Make a positive comment on the meal

Don't:

- Talk with your mouth full
- Eat noisily Try not to slurp your food
- Leave the table without asking, or thanking the cook

Food customs vary greatly between cultures, so ask your homestay parent if you are unsure about what is expected at the dinner table. Eating dinner with your family should be an enjoyable experience. Remember, it is okay to ask for more food if you are still hungry.

40. Socialising with friends

Hopefully you will make many friends while you are in Australia, and want to go out with them on the weekends. Please be considerate of your host family and always ask for permission, let them know where you are and when you will be home. As a general rule, socialising should be limited to weekends, as week nights are for study and to spend with your host family. If friends ask you to stay over, discuss this with your host family. They may also allow you to have friends to stay, but remember not to inconvenience your host family by always having your friends in the house. Please ask your homestay parent before inviting friends over to your homestay.

Please remember to complete a travel form for overnight travel.

41. Expressing emotions

Australians tend to express their emotions openly and are not usually embarrassed about showing others that they are happy, sad, etc.

Many Australians find it quite acceptable to openly disagree with another person's opinion, as long as this is done in a non-aggressive and reasonable manner. In most cases, it is also considered acceptable to discuss personal problems with other people, especially friends, family and trained professionals (i.e. guidance officers in schools).

42. Communication

It is normal to feel nervous when you first meet your homestay family. You will begin to feel happier when you get to know the family better. Talking to your homestay family about any worries or questions you have when you first arrive will help you adjust to living in a new country.

If you do not speak English well, you can still communicate by using the following;

- Use Google Translate or an electronic dictionary
- Draw a picture of what you want to say
- Use hand gestures or mime
- Ask another student to interpret for you

Spend some time each day with your homestay family. You can do this by watching a TV show with them, helping with dinner preparation, asking questions about Australia or talking about your home country. Don't spend all of the time in your bedroom on the computer. It is very important to make the effort to get to know your family and build a friendship with them. If you have difficulty communicating with your family please see the Homestay Coordinator for some advice and guidance.

43. Manners

Manners are very important in Australian culture, and parents encourage their children to say "please" and "thank you" when they ask for something. They also encourage them to apologise (say "I am sorry") when they have done something wrong, or have upset someone. When asking for something, please remember to say, "Can I *please* have ..." and say "thank you" when you receive it.

44. Transport to school

If you live close to school, you may walk to school or ride a bike (please remember you are required by law to wear a helmet whilst riding a bike). Before you ride a bike to school, first ask your homestay parent to show you the *designated bikeway* to ensure this travel is safe. If you live further away, you can catch a bus or your host parent may drive you. Overseas students are not eligible for a bus pass, so you will have to pay the bus fare to and from school.

45. Swimming

Before engaging in water sports (for example swimming and surfing) all international homestay students are required to complete a water skills assessment and have approved a Travel and Activities Form for general swimming activities. Please contact your International Student Coordinator to arrange a water skills assessment.

Please also see the EQI Non-routine travel and activities for homestay student's procedure

46. Surf and Beach safety

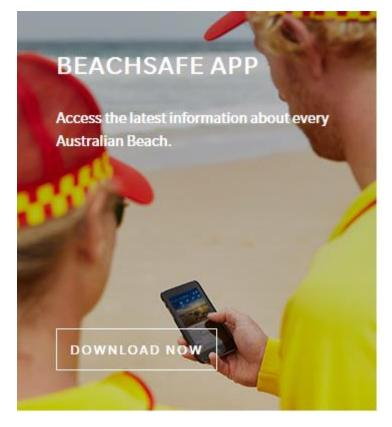
Queensland has some of the most beautiful beaches in the world. However, they can be dangerous for people who are not used to the ocean. Understanding the ocean is very important – the more you know about how waves, wind and tides affect conditions in the water, the better able you are to keep yourself safe.

Surf Life Saving Australia's 10 Surf Safety Hints

- 1. Always swim or surf at places patrolled by surf lifesavers or lifeguards.
- 2. Swim between the red and yellow flags. They mark the safest area to swim.
- 3. Always swim under supervision or with a friend.
- 4. Read and obey the signs.
- 5. Don't swim directly after a meal.
- 6. Don't swim under the influence of drugs or alcohol.
- 7. If you are unsure of surf conditions, ask a lifesaver or lifeguard.
- 8. Never run and dive into the water. Even if you have checked before, conditions can change.
- 9. If you get into trouble in the water, don't panic. Raise you arm for help, float and wait for assistance.
- 10. Float with a current or undertow. Stay calm. Don't try to swim against it. Signal for help and wait for assistance.

Useful links

- Queensland Surf Lifesaving
- <u>https://beachsafe.org.au/</u> at this link you can download their Beach Safe app.



Sun safe

Most of the sun's dangerous UV radiation (as much as 70%) occurs in the middle of the day, so if you are heading outside then you need to take particular care to seek shade, cover up, wear a hat and use sunscreen. Drink plenty of water in hot weather so as not to become dehydrated. Be sun safe by:

- avoid direct sun when possible
- drink plenty of water
- wear a long-sleeve shirt, wide brim hat and sunglasses
- regularly apply an SPF 30+ high protection sunscreen.

47. Road safety

Australian roads can be quite busy during peak time (mornings and afternoons are. It is important to take care when crossing roads, and always cross at intersections with traffic lights and/or pedestrian crossing zones. In Australia we drive on the left-hand side of the road and as such, you will need to **look right, look left, and then look right again before crossing.**